

# Low cost cassava, peach palm and soy by-products for the nutritional enrichment of cookies: physical, chemical and sensorial characteristics

<sup>1\*</sup>Egea, M. B., <sup>2</sup>Bolanho, B. C., <sup>1</sup>Lemes, A. C., <sup>2</sup>Bragatto, M. M., <sup>2</sup>Silva, M. R., <sup>3</sup>Carvalho, J. C. M. and <sup>4</sup>Danesi, E. D. G.

<sup>1</sup>Federal Institute of Education, Science and Technology Goiano, Campus Rio Verde, 75901-970 Rio Verde, GO, Brazil

<sup>2</sup>Department of Technology, Maringa State University, Av. Ângelo Moreira da Fonseca 1800, 87506-370 Umuarama, PR, Brazil

<sup>3</sup>Department of Biochemical and Pharmaceutical Technology, Faculty of Pharmaceutical Sciences, University of São Paulo, Av. Professor Lineu Prestes 580 B-16, 05508-900 São Paulo, SP, Brazil <sup>4</sup>State University of Ponta Grossa (UEPG), Ponta Grossa, PR, Brazil

#### Article history

Abstract

Received: 25 January 2017 Received in revised form: 1 April 2017 Accepted: 3 April 2017

#### **Keywords**

Enriched cookies Multicomponent mixture experiment Low cost raw materials Sensorial acceptability By-products generated by agro-industries are important alternatives to low cost sources for food enrichment and nutritional components in the human diet, mainly because of their high levels of fiber and protein. The aim of this study was to develop cookies enriched with by-products applying multicomponent mixture experiments (MME) to perform partial replacement of wheat flour by cassava, peach palm and soy bean flour. The maximum level (component proportion = 1) of each variable was 20% (related to total formulation) of the corresponding wheat flour. Flour characteristics, cookie properties and parameters were evaluated. PF had the highest fiber content (32.60 g kg<sup>-1</sup>), CF got the highest carbohydrate content (78.44 g kg<sup>-1</sup>) and SF had the highest protein (29.03 g kg<sup>-1</sup>) and fat (16.14 g kg<sup>-1</sup>) contents. We have thus established that it is possible to obtain cookies enriched with low cost by-products that have high fiber content and provide sensorial acceptability. A formulation of MME (33.40%CF+33.40%SF+33.40%PF) was the most appropriate one when simultaneous responses to crude fiber and protein contents, besides the hedonic score, were evaluated. The fiber content increased from 1.87 g kg<sup>-1</sup> (control) to 5.95 g kg<sup>-1</sup> in enriched cookies. Flours used for enriching cookie production had potential to be utilized as a functional ingredient for food products.

© All Rights Reserved

## Introduction

Consumers are getting aware of the need to intake food products to improve their health. These products provide them a modern way to follow a healthy lifestyle which differs from the conventional diet. The food industry is facing the challenges to develop a wider variety of nutritionally enriched food products and to release them on the market (Hasler, 1998; Kim *et al.*, 2013; Baiano *et al.*, 2015; Aida *et al.*, 2016; Kumoro *et al.*, 2016; Shah *et al.*, 2016).

Continued development of sustainable and renewable resource technologies is of great importance with respect to environmental concerns (Singh *et al.*, 2012; Villanueva Bermejo *et al.*, 2015), since the significant progress in agribusiness resulted in increased consumption of inputs and consequent increase in the generation of by-products in agro-industrial activities. The use of agro-industrial by-products involves the use of the materials that were previously generated, since the total volume thereof

\*Corresponding author. Email: *mariana.egea@ifgoiano.edu.br* Tel: +55 64 3620-5600/5640 is large (Nonhebel, 2007) and when they are not used, it leads to a raise in the costs of disposal to prevent environmental pollution (Federici *et al.*, 2009; Yang *et al.*, 2016).

The use of food by-products is interesting because most of them are functional component sources; hence, their importance from nutritional and technological points of view (Hernández-Carranza *et al.*, 2015; Kandasamy *et al.*, 2016). The addition of high fiber by-products, as new ingredients, to foods can change the consistency, texture, rheological behaviour and sensorial characteristics of the end products (Dhingra *et al.*, 2012). There is evidence of the role of fiber in the prevention of obesity and various metabolic syndromes. Studies demonstrated the association of obesity or weight gain with high energy consumption and low intake of fruits and vegetables (Davidson and McDonald, 1998).

Cassava (*Manihot esculenta* Crantz) is one of the most important food crops in the tropics. In Brazil, flour and starch are the main industrial products

obtained from cassava, creating large amounts of solid waste which are destined for feed or deposited in the environment. The bagasse is composed of fibrous matter from the root and part of the starch that could not be extracted during processing (Sriroth et al., 2000; Fiorda et al., 2013; Fayemi and Ojokoh, 2014; Iwe and Agiriga, 2014). Soy bean (Glycine max. Merril) products with high content of protein, isoflavones, omega-3-fatty acid and fiber are potential functional food ingredients. During the production of soy bean hydro soluble extract, a highly important by-product is generated: it contains high levels of proteins and fibers, besides minerals and isoflavones (Redondo-Cuenca et al., 2008). This processed by-product is a potential source of low cost vegetable protein for human consumption (Ma et al., 1996; Friedman and Brandon, 2001). On the other hand, peach palm (Bactris gasipaes Kunth) has been used for canning products. However, due to the lack of uniformity of the stem structure, high volume of discards can be produced. These by-products are generally discarded or used for animal feed due to their reduced market value derived from undesirable physical integrity (Bolanho, Danesi and Beléia, 2014). Therefore, attempts must be made to explore the value-added application of these by-products and a proposal is the production of flours to be added to bakery products, such as cookies.

Cookies are popular bakery products made of wheat flour whose formulations generally have high calories and low fiber content. With consumers' increasing interest in living a healthy life, many researchers have studied health-promoting cookies by using components with functional properties to replace wheat flour (Chauhan *et al.*, 2015; Duta and Culetu, 2015; Park *et al.*, 2015).

Furthermore, many studies have investigated the development of cookies with expensive ingredients as substitutes for wheat flour (Chauhan *et al.*, 2015; Duta and Culetu, 2015; Park *et al.*, 2015), but the use of by-products, such as cassava, soy bean and peach palm ones, are more interesting because of their low costs and environmental concerns. The aim of this study was to determine the chemical composition, physical properties and sensorial characteristics of enriched cookies produced with blends of cassava (CF), soy bean (SF) and peach palm (PF) by-products in flour form using multicomponent mixture experiments.

### **Materials and Methods**

The process used for obtaining flours from the by-products, as well as the preparation of the cookies,

was performed according to Figure 1.

#### Preparation of samples

The by-products were processed as described by Bolanho, Danesi and Beléia (2014). The peach palm flours were produced from median sheaths and parts of the unused stem, harvested in heart-of-palm farm in Mariluz (Paraná, Brazil) The cassava bagasse and soy bean were harvested in starch and soy industries of Umuarama (Paraná, Brazil). All by-products were dried at 90°C (MA 035, Marconi, Piracicaba, Brazil) and grounded by a knife mill type Willye Model SL-031, SOLAB (Piracicaba, Brazil). The particle size of the all flours was standardized in 100 mesh and submitted to the analyses (Leoro *et al.*, 2010).

The cookies were processed as described by Bolanho *et al.* (2014). The cookies were processed in pilot scale with ingredients from the local commerce, following the basic formulation: 100 g wheat flour, 35 g margarine, 1 egg, 80 g chocolate chips, 45 g brown sugar, 4 mL vanilla extract, 5 g baking powder and enough milk. Components of the formulations were weighed and mixed until complete homogenization. All nine formulations were homogenized, manually modelled in 20 g portions, baked in a pre-heated oven at 180°C for 20 min and stored in adequate conditions.

#### Experimental design

The simplex-centroid design for mixtures of three components with two centroid point replications (Table 1) was used for studying the effects of interactions among ingredients on the sensorial quality, protein, fiber content and hardness (instrumentally measured) of cookies. The variables under study were the concentration of CF, PF and SF as partial replacement of wheat flour. The maximum level (component proportion = 1) of each variable was 20% (related to total formulation) of the corresponding wheat flour. Control cookies were prepared without the addition of by-product flour to be used for comparison.

The Scheffé canonic equation (Equation 1) was used for modeling the experimental data:

$$Y = \beta_1 X_1 + \beta_2 X_2 + \beta_3 X_3 + \beta_{12} X_1 X_2 + \beta_{13} X_1 X_3 + \beta_{23} X_2 X_3 + \beta_{123} X_1 X_2 X_3$$
(1)

Where: *Y* is the studied response,  $\beta_1$ ,  $\beta_2$ ,  $\beta_3$ ,  $\beta_{12}$ ,  $\beta_{13}$ ,  $\beta_{23}$  and  $\beta_{123}$  are the regression parameters and  $X_1$ ,  $X_2$  and  $X_3$  are the levels of flours in the blends.

Positive values for binary coefficients,  $\beta_{ij}$ , indicate synergistic effects while negative values represent antagonism. Triangular contour plots were generated from the polynomial equations for each property by

1206

Table 1. Experimental design, protein $(g kg^{-1})$ , fiber content $(g kg^{-1})$ , hardness
(N), hedonic score (HS) and purchase intent scale (PIS) of fiber-enriched
cookies with cassava flour (CF), soy bean flour (SF) and peach palm flour (PF)

	Component							
	proportion <sup>a</sup>			Protein	Fiber	Hardness	HS	PIS
	CF	SF	PF					
1	1	0	0	8.68±0.4	5.33±0.9	24.86±3.9	7.34	4.06
2	0	1	0	10.35±1.0	5.98±1.2	33.14±7.9	7.17	3.76
3	0	0	1	8.85±0.0	7.71±1.1	49.86±7.3	6.62	3.30
4	0.5	0.5	0	9.63±0.3	6.33±0.7	26.32±4.6	6.90	2.93
5	0.5	0	0.5	7.32±0.1	7.65±1.2	41.96±5.2	7.32	3.96
6	0	0.5	0.5	9.63±0.1	7.00±1.5	34.19±6.7	6.58	3.36
7	0.33	0.33	0.33	9.80±0.7	5.87±0.9	37.73±12.4	6.98	3.33
8	0.33	0.33	0.33	9.85±0.1	5.96±0.8	43.54±9.1	6.94	3.63
9	0.33	0.33	0.33	9.35±0.1	6.02±1.3	47.06±11.3	6.94	3.56

<sup>a</sup> Coded values CF + SF + PF = 1. Results are expressed as mean  $\pm$  standard deviation.

the software Statistica. For the optimization of the cookie formulations, we applied the technique of the desirability function (high content) (Derringer and Suich, 1980) and simultaneous responses of independent variables crude fiber and protein contents and hedonic score.

## Analyses of the response variables

The chemical composition of by-product flours and cookies (moisture, ash, protein, crude fiber and fat) were determined by standard procedures and carbohydrates were calculated by difference (Merril and Watt, 1973; Horwitz, 1997).

A MiniScan XE-Plus spectrophotometer was used for measuring the  $L^*$ ,  $a^*$ , and  $b^*$  values of the top surface of 10 cookies (n=10). Lower  $L^*$  values indicate a darker color on the surface. The degree of redness or greenness is based on parameter  $a^*$ , i. e., positive values denote redness whereas negative values indicate greenness. The  $b^*$  values indicate yellowness or blueness; positive values represent yellow while negative values represent blue. Standard white and black tiles were used for calibrating the color measurement instrument (Khouryieh and Aramouni, 2012).

Hardness was investigated by textural measurement, as described by Mildner-Szkudlarz *et al.* (2013), with a Brookfield-CT3 Texture Analyzer. The parameters used for determining the cut force were: pre-test speed, 2 mm s<sup>-1</sup>; test speed, 5 mm s<sup>-1</sup>. The trigger force limit was 0.07 Newton (N) and distance of 8.0 mm. Ten determinations were performed for each formulation in samples selected

at random and the results were expressed in N.

The water activity analysis was determined according to Khouryieh and Aramouri (2012) by Aquala-Decagon. Cookies were crushed into small pieces and a representative sample was placed into plastic cups and measured, one at a time. All the analyses mentioned were performed in triplicate.

An untrained test panel in an adequate number (n = 30) was recruited in the university; participants had to be between 19-60 years of age and willing to participate. On the evaluation form, the panelists were instructed to evaluate the appearance, aroma, taste, texture, overall acceptability and purchase intent scale, as well as their overall impression of a freshly prepared cookie of each formulation served monadically in odorless plastic plates to prevent any bias. A 9-point categorical hedonic scale was anchored by "dislike extremely" and "like extremely" whereas a 5-point scale was anchored by "I certainly would not buy it" and "I certainly would buy it" (Meilgaard et al., 1991). The project was approved by the Permanent Committee for Ethics in Research Involving Human Beings, at the Maringá State University (CAAE no. 0398.0.093.000-10, Report nº 621/2010).

Cookie formulations were submitted to microbiological analyses in relation to coliforms at 45°C, Positive Staphylococcus coagulase (Lancette and Bennett, 2001), Salmonella (Andrews *et al.*, 2001) and Bacillus cereus (Bennett and Belay, 2001).

## Statistical analyses

Analysis of variance and the means test (Tukey's

Characteristics	Control cookie	Enriched cookie
Moisture (g kg <sup>-1</sup> )	5.67±0.1 <sup>b</sup>	7.88±0.2ª
Protein (g kg <sup>-1</sup> )	9.26±0.2ª	9.66±0.2ª
Fat (g kg <sup>-1</sup> )	24.57±0.4ª	24.68±0.2ª
Ash (g kg <sup>-1</sup> )	1.92±0.1ª	1.87±0.1 <sup>b</sup>
Carbohydrate (g kg <sup>-1</sup> )	58.2	55.26±0.3
Crude fiber (g kg <sup>-1</sup> )	1.87±0.8 <sup>b</sup>	5.95±0.1ª
Energy [kcal]	491.02	481.84
Hardness (N)	25.44 <sup>b</sup> ±7.6	40.58°±6.8
Aw	0.678°±0.0	0.672ª±0.6
L*	55.72°±2.1	55.16°±1.2
a*	10.78 <sup>s</sup> ±0.4	11.43ª±1.0
b*	31.50°±1.4	31.14 <sup>a</sup> ±1.0

Table 2. Approximate composition and physical characteristics of control cookies and cookies enriched with cassava flour (CF), soy bean flour (SF) and peach palm flour (PF)

Averages followed by the same letter in the line are not different by t-test (p<0.05). Results are expressed as mean  $\pm$  standard deviation.

test and t-test) were performed by the statistical software Statistica for Windows 7.1. Level of significance was set at p < 0.05 for the null hypothesis.

## **Results and Discussion**

The approximate composition of CF, PF and SF showed different profiles with significant differences (p<0.05) among moisture (5.48, 9.73 and 4.42 g kg<sup>-1</sup>), protein (1.16, 3.97 and 29.03 g kg<sup>-1</sup>), fat (7.42, 3.83 and 16.14 g kg<sup>-1</sup>), crude fiber (6.20, 32.60 and 14.88 g kg<sup>-1</sup>), ash (1.20, 3.80 and 0.55 g kg<sup>-1</sup>) and carbohydrate contents (78.44, 40.47 and 34.98 g kg<sup>-1</sup>), besides energy value (384.42, 234.63 and 401.30 g kg<sup>-1</sup>). PF had the highest fiber content (32.60 g kg<sup>-1</sup>), CF got the highest carbohydrate content (78.44 g kg<sup>-1</sup>) while SF had the highest protein (29.03 g kg<sup>-1</sup>) and fat (16.14 g kg<sup>-1</sup>) contents (data are shown in the appendix).

The experimental design resulted in nine formulations of the enriched cookies under analysis (Table 1). Data on the evaluation of various experiments carried out with the three components (CF, PF and SF) enabled the mathematical modelling and the analysis of each component addition regarding the desirable characteristics (response variables) of the enriched cookies. Based on these models, deeper knowledge of the influence of each factor on the responses could be achieved. All models, Eq. 2, Eq. 3, Eq. 4 and Eq. 5 were significant (p<0.05). The adjusted coefficients of determination R<sup>2</sup>adj varied between 50 and 97% and aimed to consider the equations appropriate for prediction purposes. Most

models were essentially linear equations. Thus, no binary combination was significant, except for the hedonic score (Eq. 6).

Pr otein = 8.47 CF + 10.73 SF + 8.61 PF(2)

Crude fiber = 
$$5.62CF + 5.87SF + 7.79PF$$
 (3)

Hardness = 
$$28.7 \text{ CF} + 32.3 \text{ SF} + 51.9 \text{ PF}$$
 (4)

Hedonic score = 7.3CF + 7.2SF + 6.6PF - 1.3CF.SF + 1.5CF.PF - 1.1SF.PF (5)

Purchase int ent score = 4.2CF + 3.7SF + 3.4PF - 3.4CF.SF (6)

All results of CF, PF and SF found by this study were higher than values of wheat flour, except carbohydrates. Protein content of SF was threefold the one of wheat flour (Zucco et al., 2011). In byproduct flour, low protein content is commonly found, as in cassava flour (1.16 g kg<sup>-1</sup>). Consequently, in the enriched cookies, soy bean flour is also responsible for the highest protein content (Figure 2A). It may be observed in the high coefficient of PF found by the regression model (Eq. 2,  $R^2_{adi}$  50.64%, p= 0.05). Soy products are excellent sources of protein in food and feed (Friedman and Brandon, 2001) and are associated with significant decreases in serum cholesterol and LDL cholesterol concentrations (Anderson et al., 1995). Crude fiber content was 32.60, 14.88 and 6.30 g kg<sup>-1</sup> in PF, SF and CF, respectively. All by-product flours evaluated by this study had higher crude fiber content than wheat flour and mango by-product flour (Zucco et al., 2011; Abdul Aziz et al., 2012). The

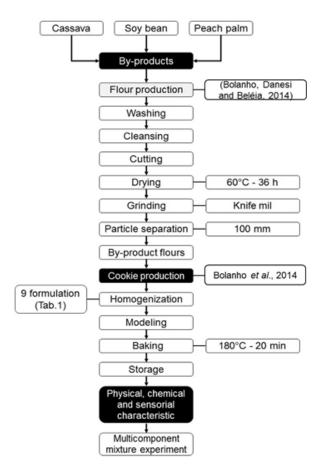


Figure 1. Schematic diagram of the process used for obtaining flour from by-products and cookie preparation

crude fiber content of the enriched cookies ranged from 6 to 7.6 g kg<sup>-1</sup>, which was consistent with the crude fiber content found in the flours (Figure 2B). Equation 3 (R<sup>2</sup>adj 50.76%, p=0.05) revealed that PF was the most important variable (highest coefficient) regarding crude fiber in enriched cookies. It corroborates the fact that PF is the by-product flour that contains more crude fiber by comparison with CF and SF.

The crude fiber analysis is based on acid and alkaline hydrolysis and it does not estimate water soluble compounds. Therefore, values found by this methodology were generally lower than the ones obtained by dietary fiber tests which promote an enzymatic hydrolysis of non-fiber compounds (Bolanho et al., 2014). Furthermore, the US Food and Drug Administration allows foods to be labelled as 'a good source of fiber' or 'high fiber' if they contain more than 2.5 g or 5.0 g dietary fiber per serving, respectively (Jin et al., 1994). Although the dietary fiber content of the samples was not determined, values obtained by the crude fiber analysis showed that the consumption of 100 g cookies of all formulations evaluated by this study would be considered a good source of fiber. Some physiologic effects exerted by fiber ingestion are laxation, increase in faecal

bulk and decrease in cholesterol and blood glucose (Davidson and McDonald, 1998). It is important since fiber intake has been decreasing and causing considerable eating disorders. Consequently, the development of products with high fiber content can minimize such problems and encourage a healthy lifestyle (Tharanathan and Mahadevamma, 2003).

Therefore, alternative sources of fiber bring great advantages to the food industry because they contribute to the enrichment of products and prevent waste by enabling full use of raw materials (Elleuch *et al.*, 2011; Dhingra *et al.*, 2012; Khouryieh and Aramouni, 2012; Kim *et al.*, 2013).

The incorporation of by-product flours into cookies reduced moisture loss of baked cookies. It could be readily correlated to the enhanced water retention derived from high fiber content, due to the chemical structure of the added fiber and dependence on the particle size and porosity of the material of the flour (Kim *et al.*, 2013; Mildner-Szkudlarz *et al.*, 2013). Thus, moisture loss can contribute to increase cookie hardness.

Textural property is one important parameter to evaluate the quality of cookies. Their hardness was significantly affected when by-product flours were incorporated. PF was the most important ingredient which increased fiber content and hardness (Eq. 4, R<sup>2</sup>adj 51%, p=0.04) (3C) of enriched cookies. Its addition caused the lowest values of hedonic score (Eq. 5, Figure 2D) and purchase intent (Eq. 6, Figure 2E). On the other hand, CF had the lowest effect (low coefficient) on fiber content and hardness of cookies. These data supplemented results found by Kohajdová et al. (2011) when they produced cookies with 5, 10 and 15% of orange and lemon fiber and verified that general acceptance was inversely proportional to the amount of fiber added to the dough. Cookie hardness partially results from the development of a gluten network with water molecules to form its structure. Increase in fiber content in the cookie dough modifies these characteristics (Taylor *et al.*, 2008).

CF contributed to enhance the hedonic score in the sensorial analysis. Negative coefficients corresponding to the interactions between CF and SF and between SF and PF indicated antagonistic effects while there was positive coefficient corresponding to the interaction between CF and PF (Eq. 5,  $R^2_{adj}$ 97.98%, p=0.00). It shows that both interactions between CF and SF and between SF and PF decreased the hedonic score whereas the interaction between CF and PF increased the hedonic score. As shown in Figure 2C and Figure 2D, the hedonic score (Eq. 6, R<sup>2</sup>adj 66.10%, p=0.01) and purchase intent scale were more positively affected by CF. Therefore,

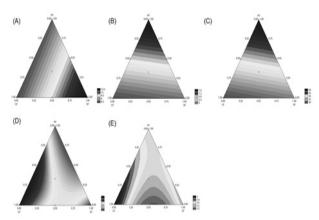


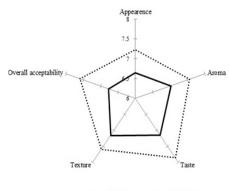
Figure 2. Contour plot for (A) protein and (B) crude fiber content [g kg<sup>-1</sup>], (C) hardness [N], (D) hedonic score and (E) purchase intent of enriched cookies produced with blends of cassava flour (CF), soy bean flour (SF) and peach palm flour (PF).

CF seems to improve sensorial acceptability and purchase intent of enriched cookies.

MME technique was successfully applied to evaluate the effect of different factors on the most important quality parameters of enriched cookies. By using this technique, we found a formulation with equal parts of by-product flour (33.40% CF + 33.40% SF + 33.40% PF). It was found appropriate when simultaneous responses (crude fiber and protein contents and hedonic score) were combined for optimization. To verify changes caused to the byproduct cookies, this formulation was compared to the one of the control cookies.

Comparative results of control and enriched cookies are shown in Table 2 and Figure 3. In this study, we found significant differences (p<0.05) between moisture and fiber contents of control and enriched cookies. As mentioned before, both attributes can contribute to the significant difference (p<0.05) in texture between control and enriched cookies.

Mechanical properties of cookies are important quality attributes as they have direct impact on sensorial perception and, thereby, important implications for consumers' acceptance of such products (Booth et al., 2003). In this study, hardness of enriched cookies was higher than the one of control cookies. This factor can be a major contributor to reduce the sensorial acceptability of enriched cookies by comparison with control cookies. Kim et al. (2013) observed that the addition of 15% pre-harvest dropped apples to cookies strengthened the structure of the cookie dough and increased the resistance to deformation by comparison with the addition of 5% pre-harvest dropped apples. Mildner-Szkudlarz et al. (2013) studied cookies to which 10, 20 and



······ Control cookie ----- Enriched cookie

Figure 3. Diagram of average sensory ratings for control and enriched cookies

30% of linseed flour had been added; they found evidence of the fact that color and texture directly influenced sensorial analysis. Besides, the addition of 20% of linseed flour showed an overall feeling in the sensorial analysis.

The color of cookies plays a major role in the consumer's perception and acceptability of the product. There was no significant difference between  $L^*$ ,  $a^*$  and  $b^*$  values for control and enriched cookies.  $L^*$  values are indicators of the lightness of the samples. Maillard browning reactions are responsible for producing darker cookies (Taylor *et al.*, 2008). Values of  $a^*$  and  $b^*$  found by this study were similar to those found by Davidov-Pardo *et al.* (2012) for cookies containing grape seed. However, in this study, we found lower  $L^*$  value than the one observed by those authors, a fact that shows coolie browning.

Sensorial aspects and consumer acceptance have to be considered during the development of new products. In the sensorial analysis (Figure 3), differences between control and enriched cookies regarding appearance, aroma, overall acceptability, taste and texture attributes were perceived.

Enriched cookies had lower values than control cookies, which were evaluated in all attributes by the hedonic scale in this study. The value, which was between 6 and 7, corresponds to "I liked it slightly - I liked it moderately". Thus, cookies are a good source of fiber enrichment to human food because they mask whole products that are normally slightly rejected by most consumers (Lemes *et al.*, 2012).

Despite getting lower values in the sensorial acceptance, low cost by-products enriched with high fiber content are an alternative to make this type of product popular and available as a healthy product.

However, the addition of by-products may generate flavor issues, i.e., some problems may be large enough to require added flavor-masking alternatives in the formulation. It may lead to the development of a blend of specific masking materials that, if used in precise combination, helps minimize that problem (Lucera *et al.*, 2012).

Microbiological analyses demonstrated that control and enriched cookies were made in appropriate conditions, in accordance with parameters, which are considered safe for consumption, issued by the current Brazilian legislation (Anvisa, 2001). Both control and enriched cookies had the lowest level of Positive Staphylococcus coagulase (<10 CFU/g) and Coliforms at 45°C (0.4 x 10<sup>1</sup> MPN/g). Furthermore, cookies evaluated by this study had no Salmonella (in 25 g sample). Water activity (Table 2) found by this study (0.600) reduces the possibility of microbial reproduction and corroborates microbiological results. This parameter, associated with high baking temperature, high percentage of sugar and the packaging system that protects the product from moisture, light and oxygen, acts as a barrier to provide stability to the cookies during storage (Zoulias et al., 2000). Similar results were reported for cookies with S. platensis by studies carried out by our research group (Bolanho et al., 2014). Krüger et al. (2003) conducted the same microbiological control in cookies and found no microbiological contamination, a fact that emphasizes that the temperature used for baking is sufficient to inactivate microorganisms.

Enriched cookies had less energy than control cookies, thus, enhancing their potential in food technology (Table 2). Consumers have currently been more interested in low-calorie products due to increasing emphasis on health issues.

Innovation in food products and investigation of alternative raw materials to reduce production cost are important to cookie manufacturers (Baltsavias et al., 1999). By-products used by this study are generated in large quantities by the food industry and the resulting by-product flour represents technological and nutritional potential. Therefore, availability of sources of fiber and protein at a competitive cost for incorporation into food products enables to take advantage of such materials. Thus, soy bean and peach palm by-products can be a good partial replacement for wheat flour. Furthermore, complete replacement of wheat flour by by-products could aim at the development of gluten-free cookies for the gluten intolerant and represent a good alternative since the celiac disease is a chronic inflammatory disorder in genetically susceptible subjects, characterized by damage on the small intestinal mucosa caused by gluten (Catassi and Fasano, 2008; Pelegrini and Agostoni, 2015).

## Conclusion

The multicomponent mixture experiments allowed the choice of an enriched cookie formulation based on results obtained from the variables under study. Partial substitution (20%) of wheat flour by cassava, soy bean and peach palm flours (33.40% CF + 33.40% SF + 33.40% PF) increased protein and fiber contents in the enriched cookies (5.95 and 1.87 g kg<sup>-1</sup>), by comparison with control cookies. This formulation has a lower score in the sensorial evaluation, but it is considered acceptable by consumers.

The increase in fiber content in the formulations under testing increased the hardness required to rupture the enriched cookies and decreased the sensorial acceptability. Therefore, the development of cookies with cassava, peach palm and soy bean byproducts in flour forms can offer broad opportunities to the food industry to produce a wide variety of fibre and protein enhanced products. In bakery products, the application of these by-products that are generally discarded or used in animal feed encourages the full use of raw materials of vegetable origin.

## References

- Abdul Aziz, N. A., Wong, L. M., Bhat, R. and Cheng, L.H. 2012. Evaluation of processed green and ripe mango peel and pulp flours (*Mangifera indica* var. Chokanan) in terms of chemical composition, antioxidant compounds and functional properties. Journal of the Science of Food and Agriculture 92 (3): 557-563.
- Aida, S. A., Noriza, A., Haswani, M. M. and Mya, S. M. Y. 2016. A study on reducing fat content of fried banana chips using a sweet pretreatment technique. International Food Research Journal 23 (1): 68-71.
- Anderson, J. W., Johnstone, B. M. and Cook-Newell, M.E. 1995. Meta-Analysis of the Effects of Soy Protein Intake on Serum Lipids. The New England Journal of Medicine 333 (5): 276-282.
- Andrews, W. H., Flowers, R. S., Silliker, J. and Bailey, J. S. 2001. Salmonella. In Downes, F. P. and Ito, K. (Eds). Compendium of Methods for the Microbiological Examination for Foods, p. 357-380. Washington: American Public Health Association.
- Anvisa. 2001. Technical Regulation microbiological standards for foods, p. 1-18. Brasília: Official daily of federative republic of Brazil.
- Baiano, A., Viggiani, I., Terracone, C., Romaniello, R. and Del Nobile, M.A. 2015. Phenolic content, physical and sensorial properties of breads made with different types of barley wort. Journal of the Science of Food and Agriculture 95 (13):2736-2741.
- Baltsavias, A., Jurgens, A. and Van Vliet, T. 1999. Fracture Properties of Short-Dough Biscuits: Effect of Composition. Journal of Cereal Science 29 (3): 235-244.

- Bennett, R. W. and Belay, N. 2001. Bacillus cereus. In Downes, F. P. and Ito, K. (Eds). Compendium of Methods for the Microbiological Examination for Foods, p. 311-316. Washington: American Public Health Association.
- Bolanho, B. C., Danesi, E. D. G. and Beléia, A. D. 2014. Characterization of flours made from peach palm (*Bactris gasipaes* Kunth) by-products as a new food ingredient. Journal of Food and Nutrition Research 53 (1): 51-59.
- Bolanho, B. C., Egea, M. B., Jacome, A. L. M., Campos, I., Carvalho, J. C. M. and Danesi, E.D.G. 2014. Antioxidant and nutritional potential of cookies enriched with Spirulina platensis and sources of fibre. Journal of Food and Nutrition Research 44 (2):1-9.
- Booth, D. A., Mobini, S., Earl, T. and Wainwright, C.J. 2003. Consumer-specified Instrumental Quality of Short-dough Cookie Texture Using Penetrometry and Break Force. Journal of Food Science 68 (1): 382-387.
- Catassi, C. and Fasano, A. 2008. Celiac disease. London: Academic Press (Elsevier).
- Chauhan, A., Saxena, D. C. and Singh, S. 2015. Total dietary fibre and antioxidant activity of gluten free cookies made from raw and germinated amaranth (*Amaranthus* spp.) flour. LWT- Food Science and Technology 63 (2): 939-945.
- Davidov-Pardo, G., Moreno, M., Arozarena, I., Marín-Arroyo, M. R., Bleibaum, R. N. and Bruhn, C. M. 2012. Sensory and Consumer Perception of the Addition of Grape Seed Extracts in Cookies. Journal of Food Science 77 (12): 430-438.
- Davidson, M. H. and McDonald, A. 1998. Fiber: Forms and functions. Nutrition Research 18 (4): 617-624.
- Derringer, G. and Suich, R. 1980. Simultaneous optimization of several response variables. Journal of Quality Technology 12 (4): 214-219.
- Dhingra, D., Michael, M., Rajput, H. and Patil, R. T. 2012. Dietary fibre in foods: a review. Journal of Food Science Technology 49 (3): 255-266.
- Duta, D. E. and Culetu, A. 2015. Evaluation of rheological, physicochemical, thermal, mechanical and sensory properties of oat-based gluten free cookies. Journal of Food Engineering 162 (1): 1-8.
- Elleuch, M., Bedigian, D., Roiseux, O., Besbes, S., Blecker, C. and Attia, H. 2011. Dietary fibre and fibrerich by-products of food processing: Characterisation, technological functionality and commercial applications: A review. Food Chemistry 124 (2): 411-421.
- Fayemi, O. E. and Ojokoh, A. O. 2014. The Effect of Different Fermentation Techniques on the Nutritional Quality of the Cassava Product (fufu). Journal of Food Process and Preservation 38 (1): 183-192.
- Federici, F., Fava, F., Kalogerakis, N. and Mantzavinos, D. 2009. Valorisation of agro-industrial by-products, effluents and waste: concept, opportunities and the case of olive mill wastewaters. Journal of Chemical Technology and Biotechnology 84 (6): 895-900.
- Fiorda, F. A., Soares Jr, M. S., da Silva, F. A., Grosmann, M. V. E. and Souto, L. R. F. 2013. Microestructure,

texture and colour of gluten-free pasta made with amaranth flour, cassava starch and cassava bagasse. LWT-Food Science and Technology 54 (1): 132-138.

- Friedman, M. and Brandon, D.L. 2001. Nutritional and health benefits of soy proteins. Journal of Agricultural and Food Chemistry 49 (3): 1069-1086.
- Hasler, C. M. 1998. Functional food: their role in disease prevention and health promotion. Food Technology 52 (11): 63-70.
- Hernández-Carranza, P., Ávila-Sosa, R., Guerrero-Beltrán, J. A., Navarro-Cruz, A. R., Corona-Jiménez, E. and Ochoa-Velasco, C. E. 2015. Optimization of Antioxidant Compounds Extraction from Fruit By-Products: Apple Pomace, Orange and Banana Peel. Journal of Food Process and Preservation 40 (1): 103-115.
- Horwitz, W. 1997. Official Methods of Analysis of the Association of Official Analytical Chemists. Gaithersburg: AOAC.
- Iwe, M. O. and Agiriga, A. N. 2014. Pasting Properties of Ighu Prepared from Steamed Varieties of Cassava Tubers. Journal of Food Process and Preservation 38 (1): 2209-2222.
- Jin, Z., Hsien, F. and Huff, H. E. 1994. Extrusion cooking of corn meal with soy fiber, salt, and sugar. Cereal Chemistry 71 (2): 227-233.
- Kandasamy, S., Ramu, S. and Aradhya, S. M. 2016. In vitro functional properties of crude extracts and isolated compounds from banana pseudo stem and rhizome. Journal of the Science of Food and Agriculture 96 (4): 1347-1355.
- Khouryieh, H. and Aramouni, F. 2012. Physical and sensory characteristics of cookies prepared with flaxseed flour. Journal of the Science of Food and Agriculture 92 (1): 2366-2372.
- Kim, Y., Kim, Y., Bae, I. Y., Lee, H. G. and Lee, S. 2013. Preparation of dietary fibre-enriched materials from preharvest dropped apples and their utilisation as a high-fibre flour substitute. Journal of the Science of Food and Agriculture 93 (8): 1974-1978.
- Kohajdová, Z., Karovicova, J., Jurasová, M. and Kukurová, K. 2011. Application of citrus dietary fibre preparations in biscuit production. Journal of Food and Nutrition Research 50 (3): 182-190.
- Krüger, C. C. H., Comassetto, M. C. G., Cândido, L. M. B., Baldini, V. L. S., Santtucci, M. C. and Sgarbieri, V. C. 2003. Sweet and salted biscuits (snacks) enriched, respectively, with enzyme coagulated casein and sodium caseinate. Food Science and Technology 23 (1): 81-86.
- Kumoro, A. C., Johnny, D. and Alfilovita, D. 2016. Incorporation of microalgae and seaweed in instant fried wheat noodles manufacturing: nutrition and culinary properties study. International Food Research Journal 23 (2): 715-722.
- Lancette, G. A. and Bennett, R. W. 2001. Staphylococcus aureus and Staphylococcal Enterotoxins. In Downes, F. P. and Ito, K. (Eds). Compendium of Methods for the Microbiological Examination for Foods, p. 387-403. Washington: American Public Health Association.

- Lemes, A. C., Takeuchi, K. P., Carvalho, J. C. M. and Danesi, E. D. G. 2012. Fresh pasta production enriched with Spirulina platensis biomass. Brazilian Archives of Biology and Technology 55 (5): 741-750.
- Leoro, M. G. V., Clerici, M. T. P. S., Chang, Y. K. and Steel, C. J. 2010. Evaluation of the in vitro glycemic index of a fiber-rich extruded breackfast cereal produced with organic passion fruit fiber and corn flour. Food Science and Technology 30 (4): 964-968.
- Lucera, A., Costa, C., Conte, A. and Del Nobile, M. A. 2012. Food applications of natural antimicrobial compounds. Frontiers in Microbiology 287 (3): 1-13.
- Ma, C. Y., Liu, W. S., Kwok, K. C. and Kwok, F. 1996. Isolation and characterization of proteins from soymilk residue (okara). Food Research International 29 (8): 799-805.
- Meilgaard, M., Civille, G. V. and Carr, B. T. 1991. Sensory evaluation techniques. Boca Raton: CRC Press.
- Merril, A. L. and Watt, B. K. 1973. Energy value of foods: basis and derivation. United States of America: United States Department of Agriculture.
- Mildner-Szkudlarz, S., Bajerska, J., Zawirska-Wojtasiak, R. and Górecka, D. 2013. White grape pomace as a source of dietary fibre and polyphenols and its effect on physical and nutraceutical characteristics of wheat biscuits. Journal of the Science of Food and Agriculture 93 (2): 389-395.
- Nonhebel, S. 2007. Energy from agricultural residues and consequences for land requirements for food production. Agricultural Systems 94 (2): 586-592.
- Park, J., Choi, I. and Kim, Y. 2015. Cookies formulated from fresh okara using starch, soy flour and hydroxypropyl methylcellulose have high quality and nutritional value. LWT-Food Science and Technology 63 (1): 660-666.
- Pellegrini, N. and Agostoni, C. 2015. Nutritional aspects of gluten-free products. Journal of the Science of Food and Agriculture 95 (12): 2380-2385.
- Redondo-Cuenca, A., Villanueva-Suárez, M. J. and Mateos-Aparicio, I. 2008. Soybean seeds and its byproduct okara as sources of dietary fibre. Measurement by AOAC and Englyst methods. Food Chemistry 108 (3): 1099-1105.
- Shah, F., Rasool, G., Sharif, M. K., Pasha, I., Ahmad, S. and Sharif, H. R. 2016. Determination of trans fat in traditional Pakistani breakfast and snack foods. International Food Research Journal 23 (2): 849-853.
- Singh, R., Kapoor, V. and Kumar, V. 2012. Utilization of Agro-Industrial Wastes for the Simultaneous Production of Amylase and Xylanase by Thermophilic Actinomycetes. Brazilian Journal of Microbiology 43 (4): 1545-1552.
- Sriroth, K., Chollakup, R., Chotineeranat, S., Piyachomkwan, K. and Oates, C. G. 2000. Processing of cassava waste for improved biomass utilization. Bioresource Technology 71 (1): 63-69.
- Taylor, T. P, Fasina, O. and Bell, L. N. 2008. Physical properties and consumer liking of cookies prepared by replacing sucrose with tagatose. Journal of Food Science 73 (3): S145-S151.

- Tharanathan, R. N. and Mahadevamma, S. 2003. Grain legumes - a boon to human nutrition. Trends in Food Science and Technology 14 (12): 507-518.
- Villanueva Bermejo, D., Angelov, I., Vicente, G., Stateva, R. P., Rodriguez Garcia-Risco, M., Reglero, G., Ibanez, E. and Fornari, T. 2015. Extraction of thymol from different varieties of thyme plants using green solvents. Journal of the Science of Food and Agriculture 95 (14): 2901-2907.
- Yang, D., Liang, J., Wang, Y., Sun, F., Tao, H., Xu, Q., Zhang, L., Zhang, Z., Ho, C. T. and Wan, X. 2016. Tea waste: an effective and economic substrate for oyster mushroom cultivation. Journal of the Science of Food and Agriculture 96 (2): 680-684.
- Zoulias, E. I., Piknis, S. and Oreopoulou, V. 2000. Effect of sugar replacement by polyols and acesulfame-K on properties of low-fat cookies. Journal of the Science of Food and Agriculture 80 (14): 2049-2056.
- Zucco, F., Borsuk, Y. and Arntfield, S. D. 2011. Physical and nutritional evaluation of wheat cookies supplemented with pulse flours of different particle sizes. LWT-Food Science and Technology 44 (10): 2070-2076.